

http://dx.doi.org/10.1287/mnsc.2013.1784 © 2013 INFORMS

# Holding the Hunger Games Hostage at the Gym: An Evaluation of Temptation Bundling

Katherine L. Milkman

The Wharton School, University of Pennsylvania, Philadelphia, Pennsylvania 19104, kmilkman@wharton.upenn.edu

## Julia A. Minson

The Harvard Kennedy School, Harvard University, Cambridge, Massachusetts 02138, julia\_minson@hks.harvard.edu

## Kevin G. M. Volpp

The Wharton School, University of Pennsylvania, Philadelphia, Pennsylvania 19104, volpp70@wharton.upenn.edu

W e introduce and evaluate the effectiveness of temptation bundling—a method for simultaneously tackling two types of self-control problems by harnessing consumption complementarities. We describe a field experiment measuring the impact of bundling instantly gratifying but guilt-inducing "want" experiences (enjoying page-turner audiobooks) with valuable "should" behaviors providing delayed rewards (exercising). We explore whether such bundles increase should behaviors and whether people would pay to create these restrictive bundles. Participants were randomly assigned to a full treatment condition with gym-only access to tempting audio novels, an intermediate treatment involving *encouragement* to restrict audiobook enjoyment to the gym, or a control condition. Initially, full and intermediate treatment participants visited the gym 51% and 29% more frequently, respectively, than control participants, but treatment effects declined over time (particularly following Thanksgiving). After the study, 61% of participants opted to pay to have gym-only access to iPods containing tempting audiobooks, suggesting demand for this commitment device.

*Key words*: commitment devices; temptation bundling; self-control; field experiment; exercise *History*: Received November 26, 2012; accepted May 21, 2013, Uri Gneezy, behavioral economics. Published online in *Articles in Advance*.

## 1. Introduction

With 68% of adult Americans overweight or obese as of 2008 (Flegal et al. 2010) and 112,000 deaths in the United States per year attributable to obesity (Flegal et al. 2007), promoting weight loss is an urgent public health priority. Further, in light of skyrocketing healthcare costs caused in part by obesity, programs designed to encourage weight loss are of tremendous interest to most organizations (Finkelstein et al. 2005, 2010). Despite the many benefits that exercise provides, including promoting weight loss (Andersen 2010), only 50% of Americans exercise sufficiently, a percentage that has been steadily declining (Centers for Disease Control and Prevention 2007).

Recent research has highlighted the possibility that public policy interventions built on an understanding of the psychology surrounding the challenges associated with increasing physical activity may be particularly effective. For example, groundbreaking research conducted in the last several years has shown not only that incentivizing exercise is an effective way to increase physical activity but also that incentivizing *repeated* gym attendance can produce longlasting exercise habits that remain after incentives are removed (Charness and Gneezy 2009, Acland and Levy 2013). This work underscores the value of taking both economics and psychology into account when seeking to increase exercise rates.

If low exercise rates are in part the result of selfcontrol problems, as much past research suggests (see, e.g., Della Vigna and Malmendier 2006), interventions that use psychological tools and insights to tackle this obstacle may be particularly valuable and cost effective. Limited willpower has been shown to play an important role in decisions made by individuals that affect weight gain, such as healthy eating and exercise: people intend to exercise and diet tomorrow but frequently lack the necessary willpower to act on those good intentions today (Della Vigna and Malmendier 2006, Milkman et al. 2009, Read and van Leeuwen 1998, Royer et al. 2012). On the other hand, limited willpower makes it difficult for individuals to resist engaging in many highly tempting behaviors involving indulgences that induce regret after the fact (for a review, see Milkman et al. 2008).

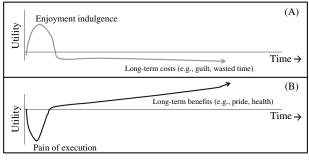
We propose that valuable, healthy behaviors could be increased while guilt and wasted time from indulgent behaviors are simultaneously decreased through the use of a previously unstudied intervention: "temptation bundling." Temptation bundling involves the coupling of instantly gratifying "want" activities (e.g.,

watching the next episode of a habit-forming television show, checking Facebook, receiving a pedicure, eating an indulgent meal) with engagement in a "should" behavior that provides long-term benefits but requires the exertion of willpower (e.g., exercising at the gym, completing a paper review, spending time with a difficult relative). For example, imagine only allowing yourself to enjoy the next episode of your favorite TV show while exercising, receive a pedicure while completing an overdue manuscript review, or indulge in the burger you crave when spending time with your cranky uncle. Temptation bundling can solve two problems at once by increasing the desire of those with self-control problems to engage in beneficial behaviors requiring willpower and reducing the likelihood that people will engage in indulgent activities that they will later regret. Temptation bundling may be particularly effective because it exploits complementarities that often exist between "wants" and "shoulds" to create added value. The simultaneous engagement in wants and shoulds can reduce the guilt associated with indulgences and offer a distraction from the unpleasantness of many beneficial activities.

We theorize that people with limited willpower who are aware of their self-control problems ("sophisticates"; O'Donoghue and Rabin 1999) would gain from and value an opportunity to force their future selves to engage in beneficial should activities while simultaneously preventing those future selves from indulging in pleasurable but ultimately guilt-inducing want activities. We test a previously unexplored method for enforcing these preferences by creating a temptation bundling program that bundles a highly tempting activity (listening to low-brow, page-turner audio novels) with an activity that requires exerting self-control (exercising).<sup>1</sup> By bundling access to a hedonic experience with exercise, exercise is made "tempting" and increasingly appealing, while the squandering of time and resources on a potentially regret-inducing indulgent activity is prevented. In short, the inverted shapes of the utility streams obtained from engaging in want and should behaviors are strategically combined by temptation bundling. This ensures that those who discount the future heavily will engage in shoulds and will limit their engagement in wants to moments when the downstream negative consequences (e.g., guilt and wasted time) are minimized if not eliminated (see Figure 1).

In the present investigation we focus on two questions pertaining to the value of "temptation bundling."

#### Figure 1 Theoretical Inverted Shapes of the Utility Streams Obtained from Engaging in (A) Wants and (B) Shoulds, Which Are Strategically Combined by Temptation Bundling



*Note.* By strategically combining these utility streams, temptation bundling helps those who discount the future heavily both (1) engage in shoulds and (2) limit their engagement in wants to moments when the downstream negative consequences are minimized.

First, our field experiment examines whether temptation bundling programs have the potential to induce behavior change, setting aside the question of whether individuals would be "sophisticated" enough about their self-control problems to voluntarily seek out such programs (O'Donoghue and Rabin 1999). Answering this first question allows us to establish whether the temptation bundling idea has value. We do this by measuring the effectiveness of temptation bundling as a means of increasing exercise frequency. We also examine whether individuals are able to effectively self-impose a suggested temptation bundling rule. Previous research on mental accounting and goal setting indicates that without external referees, people often (though not always; see Burger et al. 2011) have the capacity to adhere to predetermined rules designed to mitigate self-control problems (Abeler and Marklein 2013; Camerer et al. 1997; Cheema and Soman 2008; Heath et al. 1999; Milkman and Beshears 2009; Shefrin and Thaler 1988; Thaler 1985, 1990, 1999; Thaler and Shefrin 1981). By including an intermediate intervention in our experiment to test the effectiveness of suggested temptation bundling, we are able to disentangle the effectiveness of merely giving people the insight regarding the potential value of this technique from that of creating a structured environment that limits their ability to behave myopically.

The second question we address is whether individuals are willing to restrict their own behavior to garner the benefits of temptation bundling. We investigate this critical question after first establishing the power of temptation bundling to change behavior in our field experiment. Measuring willingness to pay for temptation bundling devices is important because nonzero willingness to pay would be crucial for widespread adoption of temptation bundling without government or employer incentives, suggesting a potential market in which for-profit entities could

<sup>&</sup>lt;sup>1</sup>Note that exercise does not fit the definition of a should for all individuals, nor does listening to low-brow audio novels universally fit the definition of a want. However, we follow past want/should research that defines goods and experiences as wants and shoulds based on the attitudes of most individuals (see, e.g., Milkman et al. 2009).

package and sell these types of commitment devices. Furthermore, this second question is of considerable theoretical interest because evidence of a nonzero willingness to pay would add to the mounting literature contradicting the neoclassical economic models of behavior whereby rational actors see no value in restricting their future selves.

Indeed, past research has demonstrated that people value mechanisms that prevent their future selves from making unwise decisions such as procrastinating (Ariely and Wertenbroch 2002), undersaving (Ashraf et al. 2006, Beshears et al. 2011), smoking cigarettes (Giné et al. 2010), failing to achieve workplace goals (Kaur et al. 2010), and giving in to repeated temptations in the laboratory (Houser et al. 2010). Study participants have expressed a willingness to use "commitment devices" such as placing money in restrictive accounts that prevent premature savings withdrawals (Ashraf et al. 2006, Beshears et al. 2011); self-imposing deadlines with associated late penalties to prevent procrastination on coursework (Ariely and Wertenbroch 2002); and placing money on the line for forfeiture if they fail to quit smoking, exercise, or lose weight (Halpern et al. 2012, John et al. 2012, Royer et al. 2012, Volpp et al. 2008).

Conceptually, temptation bundling devices are a previously unstudied form of commitment device with several distinct features. First, temptation bundling devices do not require monetary transfers (or any other form of punishment) between the user and an outside entity. Rather than imposing a cost on individuals who break commitments to exert self-control, a temptation bundling device makes the activity whose pursuit requires willpower more alluring. Second, temptation bundling may be particularly effective if complementarities exist between a temptation item and the healthy behavior it is bundled with. For example, complementarities may exist between exercising and listening to tempting audio novels such that exercising while listening to fiction may create more net utility than that created from engaging in both activities separately. Third, to the extent that the tempting activities bundled with should behaviors are habit forming, they may be particularly powerful motivators (Solomon and Corbit 1974). In other words, individuals may be particularly eager to return to the gym to hear the next chapter of their novel or to view the next episode of a television show after a cliffhanger. Finally, previous psychology research has suggested that engaging in healthy behaviors like exercise depletes willpower, which is a finite resource (Baumeister et al. 1998, Muraven et al. 1998, Muraven and Baumeister 2000), whereas engaging in indulgences has the opposite, repleting effect.<sup>2</sup>

Temptation bundling may be particularly effective if giving in to a temptation increases an individual's available willpower, making the net impact of exercise on willpower less depleting (and potentially even positive).

## 2. Research Overview

To investigate our first research question-whether temptation bundling can create value—we conducted a three-condition randomized, controlled trial in collaboration with a large university fitness facility. Participants were randomly assigned to one of three experimental conditions and their frequency of gym attendance was measured. In the full treatment condition, participants were given access to an iPod containing four want audio novels of their choice that they could only listen to at the gym. In the *intermediate* treatment condition, participants were also given access to four *want* audio novels of their choice, but these novels were loaded onto their personal iPods, which they could access at any time. These participants were encouraged to try self-imposing a rule whereby they only allowed themselves to enjoy audio novels while exercising. Finally, in the *control condition*, participants were given a \$25 Barnes and Noble gift certificate at the start of the study (valued equivalently to the loan of four audio novels; see §3.2).

After approximately nine weeks, the study concluded and treatment condition participants returned their loaned audio novels and/or iPods. At this time, to investigate our second research question—whether temptation bundling devices are attractive to people we assessed individuals' willingness to pay for this type of commitment device. Specifically, through an incentive-compatible elicitation method, all participants reported the amount they were willing to pay for one month of restricted, gym-only access to an iPod loaded with a single tempting audio novel of their choice, which they would otherwise be able to take home and access at any time free of charge.

Comparing average weekly gym attendance frequencies across experimental conditions, we find that attendance ratesincreased meaningfully and

<sup>&</sup>lt;sup>2</sup> Muraven and Baumeister (2000) argue that self-control acts like a muscle that can be both exhausted by repeated use and restored

through rest (or in other words, by giving in to temptation rather than resisting it). In one study supporting this theory, subjects who were forced to exert self-control by consuming a should item rather than a want item subsequently exhibited less persistence when working on unsolvable puzzles than others who were allowed to consume wants instead of shoulds (Baumeister et al. 1998). Furthermore, past experimental research has shown that enjoying a want stimulus (such as watching a comedy video) restores the willpower depleted by an initial act of self-regulation to baseline levels and significantly more successfully than engaging with a neutral stimulus (Tice et al. 2007). Specifically, after enjoying a want film, experimental participants across three studies (Tice et al. 2007) exerted more willpower by persisting for longer on a frustrating ball-rolling task (one study), an uncomfortable handgrip task (a second study), and a puzzle-solving task (a third study).

significantly with access to the temptation bundling program, suggesting that temptation bundling creates value, but the effectiveness of the intervention wears off over time (particularly following Thanksgiving). In addition, the majority of participants stated a nonzero reservation price for one month of access to a temptation bundling device (restricting their access to an iPod they would otherwise be entitled to use freely) at the end of the intervention period, suggesting a market for this type of commitment device.

This study is the first to describe and evaluate temptation bundling devices-a novel tool engineered based on past self-control research to harness complementarities and cost effectively increase desirable should behaviors while simultaneously decreasing undesirable want behaviors. We find evidence that temptation bundling is indeed a cost-effective means of increasing exercise. Further, our participants' willingness to restrictively bundle their access to tempting experiences (requiring willpower to resist) with healthy behaviors (requiring willpower to carry out) is also of considerable theoretical interest. Our research adds to a growing body of evidence that many people are aware of the limitations on their willpower and are actively seeking new avenues for overcoming those limitations.

# 3. Experimental Design and Procedures

#### 3.1. Study Participants

The participants in this study were 226 students, faculty, and staff at a large northeastern U.S. university who responded to recruitment advertisements in September 2011 describing an opportunity to participate in a 10-week exercise study in exchange for \$100. Requirements for participation included having a university ID card; belonging to the university gym; owning an iPod (Shuffle, Nano, Classic, or iTouch) with at least 1 GB of available storage space; being between 18 and 75 years old; and typically exercising on a stationary aerobic machine. All 226 participants in the study were randomly assigned to one of three groups: full treatment (n D 75), intermediate treatment (*n* D 75), or control (*n* D 76). Thirty-four percent of the study participants were male and 86% were undergraduates. The average self-reported minutes spent per week exercising in our sample prior to the study's launch was 100.2 (s.d. D 66.7, min D 0, max D 240), and the average number of visits made to the gym by our participants during the first week of classes (before the study's launch) was 1.5 (s.d. D 1.6, min D 0, max D 7), with 40% of participants never visiting the gym during the first week of classes. Participants' self-reported weight and height allowed us to calculate their BMIs: the average BMI in our study was 23.3 (s.d. D 3.9, min D 18.7, max D 52.6).

#### 3.2. Procedures


To sign up for the study, participants visited a website and filled out a short prescreening online survey to confirm their eligibility for the study; indicate their availability to attend intake sessions; consent to participate and have their gym attendance tracked; and self-report their gender, weight, height, and average minutes spent exercising weekly at the university gym. Figure 2 presents a diagram of the flow of study participants. Those selected for study participation were first randomly assigned to a condition (stratified<sup>3</sup> by self-reported gender, BMI, and weekly gym attendance) and then asked to complete a second online survey (see the electronic companion, available at http://opim.wharton.upenn.edu/34kmilkman/ mnsc\_2013.1784\_electronic\_companion.pdf, for all survey materials) prior to visiting the university's behavioral lab for a 1.5 hour study "intake visit."

The second online survey differed across conditions. Participants in the control condition provided information about their typical time per week spent (a) exercising on different types of machines, (b) exercising in different locations, and (c) listening to their iPod as well as about barriers to exercising as frequently as desired. Participants in the two treatment conditions also answered these questions, but in addition they selected 6 novels from a list of 82 deemed highly tempting and engrossing in pretests (see details below). These participants were told, "In this research study, you will be provided with an opportunity to listen to audio novels while exercising. Your goal is to select a set of novels to listen to that will be so engrossing and addictive that the prospect of listening to the next chapter will help motivate you to return to the gym each day to exercise."4 We provided participants with a webpage containing

<sup>3</sup> We first sorted individuals into bins based on their self-reported gender (male or female); weekly minutes spent at the gym (grouped into the following nine bins: <15 min., 15-45 min., 46-75 min., >76-105 min., 106-135 min., 136-165 min., 166-195 min., 196-225 min., >225 min.); and BMI (grouped into the following 13 bins: BMI D 18, 19, 20, 21, 22, 23, 24, 25, 26, 27, 28–30, 31-46, >46). Within each of these bins, individuals were randomly assigned to treatment conditions. This type of stratified random assignment algorithm (or randomization within blocks) ensures balanced samples across experimental conditions along the dimensions of stratification and typically decreases variance in estimated treatment effects (List et al. 2010).

<sup>4</sup> We worked with undergraduate research assistants to develop nonacademic language that would resonate with participants and encourage them to select stimuli that met the criteria of theoretical interest in this research. Because the word "addictive," as used in lay parlance, is a vivid means of conveying the idea that the novels participants picked should be both instantly gratifying and attention grabbing, we selected this term. Our research assistants did not raise concerns that the term "addictive" could trigger thoughts about the clinical definition of the term, but this of course cannot be ruled out.

#### Figure 2 Flow of Study Participants



Note. WTP, willingness to pay.

detailed descriptions and cover art for each of the 82 novels and required participants to select and rank 6 novels in order of preference.

Next, we required all participants to visit the university behavioral lab for a 1.5-hour study intake visit. Of the 226 participants who were randomly assigned to a condition, 215 attended an intake session. These visits took place from September 26 to October 3, 2011, approximately one to two weeks after participants completed their second online survey. During these intake visits, we confirmed required iPod ownership and collected biometric data (body fat, pulse rate, weight, waist size, BMI) and online survey data. In addition, a research assistant took all participants across all conditions to the gym to exercise on an aerobic machine for 30 minutes and complete a short oral survey about their enjoyment of the workout.

In the control condition, the online survey that participants completed during their study intake visit reminded them of the importance of exercising to improve their health. Control participants received a \$25 gift card to Barnes and Noble prior to their 30 minute workout at the gym—a gift selected because pretests revealed that undergraduates perceived it to be of equal value to receiving four audio novels on an iPod for a 10-week loan.

In the intermediate treatment condition, the online survey used identical language to the control condition to remind participants of the importance of exercising. Next, we introduced participants to the idea of using audio novels in temptation bundles with exercise. We explained the idea as follows:

In order to make each workout you engage in at [university gym's name] gym more tempting (so that after a long day, you will actually find yourself craving a workout rather than dreading one), we recommend that you try making a rule for yourself: *only let yourself enjoy these novels while exercising*.

The hope is that you will frequently find yourself longing to find out what happens next in your novel, and this will lead to trips to the gym to satisfy that curiosity. Before long, we hope you will find yourself exercising more regularly as a result of your audionovel addiction.

After completing a comprehension check to ensure they understood the program and the terms of the 10-week audio novel loan, participants loaded the four audio novels they had rated most highly onto their personal iPods. Finally, we required participants to listen to the first 30 minutes of one of these audio novels during their aerobic workout at the university gym and to answer questions about their enjoyment of the novel and the workout.

The procedures in the full treatment condition were nearly identical to those in the intermediate treatment condition. However, participants' audio novel selections were loaded onto an iPod Shuffle that was loaned to them for the 10-week study but stored in a monitored locker at the university gym. Thus, in this condition, the idea of using audio novels in temptation bundles with exercise was both suggested and enforced. We explained the program to participants as follows:

In order to make each workout you engage in at [university gym's name] gym more tempting (so that after a long day, you will actually find yourself craving a workout rather than dreading one), we will only let you enjoy these novels while exercising at [university gym's name]. The iPod we are loaning you during this study will be required to remain in a locker at [university gym's name] at all times when you are not checked into the gym facility, and study administrators will check the locker regularly to ensure compliance with the study protocols.

The hope is that you will frequently find yourself longing to find out what happens next in your novel, and this will lead to trips to the gym to satisfy that curiosity. Before long, we hope you will find yourself exercising more regularly as a result of your audionovel addiction.

After completing a comprehension check to ensure they understood the program and the terms of the 10-week iPod loan and after agreeing not to discuss the study with others, participants loaded the four audio novels they had rated most highly onto their loaned iPods. Finally, we required participants to listen to the first 30 minutes of one of these audio novels during their required intake visit aerobic workout at the university gym and to answer questions about their enjoyment of the novel and the workout. Our research assistant also provided participants with the combination that would grant them access to a monitored iPod locker at the entrance of the university gym (see appendix Figure A.1) and instructed them on how to store their iPod there and how to sign it out during exercise.

Participants in all arms of the study received weekly emails with a link to an online survey asking a series of questions about workout patterns and enjoyment as well as audio novel listening patterns in the treatment conditions. Despite frequent reminders, weekly survey completion rates were low, so these data were not analyzed.

It is important to highlight that participants across all experimental conditions in our study received the same strong encouragement to exercise at the outset of our intervention period (as well as emailed surveys monitoring and therefore encouraging exercise throughout the study), along with equal incentive payments. The only difference between conditions was the provision of tools (temptation bundling apparatus) to participants in the full and intermediate treatment groups that were designed to assist with these participants' efforts to exercise more regularly.

After a minimum of nine weeks (exact study duration depended on participants' intake and outtake dates), participants completed a one-hour outtake visit at the university's behavioral lab. Of the 215 participants who completed an intake visit, 214 returned for an outtake visit between December 5 and December 12, 2011. During these outtake visits, participants completed an online survey about their exercise experience throughout the study, and biometric data were again collected. At the end of the study, all participants across all conditions were truthfully told that they would have an approximately 10% chance of winning a 1 GB iPod Shuffle loaded with one audio novel of their choice (again from the list of 82 tempting novels). This iPod and its contents would be theirs to take home and use as they pleased. They were then told about a temptation bundling program that they could purchase if interested:

For the first month of the next semester, we would hold the iPod Shuffle that we gave you in a locked and monitored cabinet at the check-in counter of the Penn gym you prefer to visit. You would only be allowed to access your new iPod Shuffle when in the gym and would be required to return it upon exiting. The benefit of this program is that your restricted access to the iPod will make it more tempting to go to the gym (so that after a long day, you will actually find yourself craving a workout rather than dreading one). The idea is that you will frequently find yourself eager to find out what happens next in your novel, and this will lead to trips to the gym to satisfy that curiosity. Before long, you may find yourself exercising more regularly as a result of your audio-novel addiction. In addition, you won't waste time listening to your new audio novel outside of the gym.

In short, this program would restrict participants' access to an iPod that they would otherwise be able to take home and use freely. Thus, the program is value destroying under traditional, rational actor assumptions because it reduces an individual's access to one of her possessions. However, the program is value enhancing if individuals anticipate benefits from temptation bundling.

After reading this program description, participants were first asked to indicate whether this program sounded appealing (a "yes"/"no" question). Next, participants' reservation willingness to pay for the program was elicited using the incentivecompatible Becker-Degroot-Marschak (BDM) method (Becker et al. 1964). This method was explained in great detail, and all participants were required to correctly complete a mathematical, four-question comprehension check ensuring they understood the BDM procedure before reporting their reservation willingness to pay for the temptation bundling program. If a participant provided any incorrect answers on this comprehension check, she would be required to reread the description of the BDM method and successfully answer five mathematical questions from a second, different comprehension check (see pages 45-49 in the electronic companion). If any question

was answered incorrectly on this second comprehension check, a participant would exit the survey and this portion of the study. Of the 214 participants who attended an outtake visit, 212 completed this survey and 211 successfully completed the BDM comprehension check(s) and provided reservation prices between the minimum and maximum allowable (\$0-\$100) for the one-month temptation bundling program.<sup>5</sup> Finally, participants completed a series of questions designed to measure intertemporal discount rates and locus of control.

#### 3.3. Stimuli Selection

To develop a list of novels for use in this study, 233 undergraduates were recruited to complete a short survey at the university behavioral lab (see the electronic companion). Participants were asked to list "the five novels you have read in the last several years that you found it the most difficult to put down once you had begun reading. Specifically, we are looking for the names of five 'addictive' fiction books." From the set of suggested novels as well as a list of the top 20 bestselling novels each year from 1990 to 2011, a research assistant selected a set of 82 novels that were both frequently suggested, highly rated on "addictiveness," and available for purchase on audio CD (see appendix Table A.3 for the complete list). The audio novels in our study lasted an average of 11.7 hours (minimum = 6 hours; maximum = 27 hours). The most popular novels in our study were selections from The Hunger Games trilogy. Other popular selections included novels from the Da Vinci Code trilogy, the Twilight series, The Help, and The Devil Wears Prada.

## 3.4. Statistical Analysis

**3.4.1. Effectiveness of Temptation Bundling Intervention.** The primary outcome of interest in our study of the effectiveness of temptation bundling is gym attendance. To enter any university gym facility, individuals are required to swipe their university ID card. Electronic entrance records for the university gyms for all of the participants in our study were provided from September 1, 2011, through December 9, 2011.

We evaluate the impact of our interventions on an intent-to-treat basis by calculating weekly gym attendance frequencies for participants in all conditions of our experiment and comparing the two treatment conditions to the control condition. Our analyses rely on an ordinary least squares regression with data clustered by participant to predict total gym visits by a given individual during each week of the study. This is the same modeling approach that was taken by both Acland and Levy (2013) and Royer et al. (2012) in their analyses of the effects of different interventions designed to increase gym attendance. This clustered or multilevel approach allows us to take into account that we obtained multiple periods of observations of gym attendance per participant while adjusting standard errors to take into account that data points provided by the same participant are not independent. This approach thus maximizes statistical power while ensuring that nonindependent observations do not artificially inflate significance levels. Anticipating that the effectiveness of our intervention might vary over time (or decay) also necessitated this modeling approach because it allows for exploration of interactions between variables at different levels of analysis such as interactions between week of the study (a within-participant variable) and experimental condition (a between-participant variable). We report robust standard errors to alleviate concerns about heteroscedasticity in the data.

All regression analyses include binary indicators for a participant's experimental condition as primary predictors. All regression analyses also control for each participant's number of gym visits during the first week of the university's fall 2011 term when the study had not yet begun (linear and squared) as well as each participant's self-reported average minutes spent weekly exercising at the university gym in the online prescreening survey (linear and squared) to control for dramatic pretreatment individual differences in gym usage. A control is also included for weeks since a given participant began the study (ranging from zero to eight since all participants completed nine full weeks of the study prior to an outtake visit).

**3.4.2.** Willingness to Pay for Temptation Bundling Devices. The primary outcome of interest in our exploration of demand for temptation bundling devices is reservation willingness to pay for the month-long temptation bundling device offered to study participants at the beginning of the upcoming spring semester. Our analyses rely on one-sample mean comparison *t*-tests to evaluate whether willingness to pay is greater than zero and to evaluate whether a significant portion of our study population values our temptation bundling device.

## 4. Results

## 4.1. Effectiveness of Temptation Bundling

All 226 participants who completed our prescreening survey and met study requirements (see §3.1) were randomly assigned to our full treatment, intermediate treatment, or control group. We found no significant differences in individual characteristics measured prior to the intervention across conditions (see Table 1).

<sup>&</sup>lt;sup>5</sup> Two participants managed to skip the final survey in the study without detection.

	All ( <i>N</i> = 226)	Control group $(N = 76)$	Intermediate treatment group $(N = 75)$	Full treatment group $(N = 75)$
Visits to gym in first week of school	1.5 (1.6)	1.5 (1.8)	1.4 (1.5)	1.4 (1.6)
Self-reported weekly minutes of exercise	100.2 (66.6)	106.1 (69.1)	98.0 (65.5)	96.3 (65.6)
BMI (based on self-reported height and weight)	23.2 (3.9)	23.2 (4.3)	23.3 (4.0)	23.0 (3.4)
Male (%)	34.3	36.8	33.3	32.0

Table 1 Pretreatment Characteristics of the Study Sample Reveal No Significant Differences Between Groups in Pretreatment Exercise Frequency, BMI, or Gender

Note. Standard deviations in parentheses.

Table 2 presents average, week-by-week gym attendance frequencies during our intervention period by experimental condition, with the first week for a participant commencing on the date of his or her study intake visit.<sup>6</sup> Table 2 also presents the average total gym visits over the course of our study by condition. Figure 3 plots week-by-week attendance across conditions after subtracting participants' baseline, pretreatment gym attendance (to provide a standard point of reference across groups).<sup>7</sup> As Table 2 and Figure 3 both highlight, our treatment conditions directionally produce the hypothesized effects during our entire study period. However, these effects are driven by the seven weeks of the study prior to the university's Thanksgiving break (when the university gym was closed) when participants in the treatment condition exercised consistently more than did participants in the control condition. During this seven-week period, the average total number of gym visits by participants in the full treatment group was 7.8, whereas it was 6.5 in the intermediate treatment group and 6.1 in the control group. Further, the average percentage of participants who visited the gym at least once in a given week of the study during the study's first seven weeks was 51% in the full treatment group compared with 44% in the intermediate treatment group and 42% in the control group (for week-by-week frequencies of gym visitors, see appendix Table A.2). During this pre-Thanksgiving period, a regression (Table 3, Model 1) to predict an individual's gym visits per week, with observations clustered at the participant level, indicates a difference between the full treatment condition and the control condition of 0.31 gym visits per week (p = 0.026) and a difference between the intermediate treatment condition and the control condition of 0.14 gym visits per week (p > 0.10), controlling for pre-study exercise frequency and (self-reported) duration as well as weeks since the study's start. Uncontrolled, nonparametric ranksum tests examining participants' net visits to the gym during this seven-week period minus their gym visits during the first week of the fall term (prior to the start of our study) by condition produce similar results ( $H_o$ : full treatment = control, p = 0.075;  $H_o$ : intermediate treatment = control, p > 0.10).

The declining efficacy of the full treatment over time and particularly following Thanksgiving illustrated in Table 2 and Figure 3 (and reflected in the results presented in Table 3, Models 1 and 2, which show the treatment effect during the pre-Thanksgiving weeks of the intervention versus the full intervention period, respectively) is consistent with past research on gym

Table 2 Average Weekly Gym Attendance

Control group (N = 76)	Intermediate treatment group (N = 75)	Full treatment group (N = 75)			
1.51 (1.80)	1.41 (1.50)	1.44 (1.60)			
enrollment pe	riod				
0.75 (1.17)	0.87 (1.38)	1.16 (1.51)			
0.86 (1.38)	0.95 (1.40)	1.05 (1.45)			
0.87 (1.26)	1.13 (1.53)	1.31 (1.58)			
0.97 (1.36)	0.96 (1.38)	1.04 (1.34)			
0.82 (1.35)	0.88 (1.26)	1.01 (1.21)			
0.91 (1.38)	0.85 (1.34)	1.04 (1.27)			
0.93 (1.47)	0.87 (1.39)	1.17 (1.45)			
6.11	6.51	7.79			
Thanksgiving break					
0.99 (1.56)	0.73 (1.17)	0.75 (1.22)			
0.67 (1.19)	0.53 (1.06)	0.47 (0.88)			
7.76	7.77	9.00			
	$\begin{array}{c} \text{group} \\ (\mathcal{N}=76) \\ \hline 1.51 \ (1.80) \\ \text{enrollment per } \\ 0.75 \ (1.17) \\ 0.86 \ (1.38) \\ 0.87 \ (1.26) \\ 0.97 \ (1.36) \\ 0.97 \ (1.36) \\ 0.91 \ (1.38) \\ 0.93 \ (1.47) \\ 6.11 \\ \text{nksgiving brea } \\ 0.99 \ (1.56) \\ 0.67 \ (1.19) \end{array}$	Controltreatment group group $(N = 76)$ 1.51 (1.80)1.41 (1.50) (N = 75)1.51 (1.80)1.41 (1.50) (N = 76)0.75 (1.17)0.87 (1.38) 0.86 (1.38)0.86 (1.38)0.95 (1.40) 0.87 (1.26)0.97 (1.36)0.96 (1.38) 0.96 (1.38)0.82 (1.35)0.88 (1.26) 0.91 (1.38)0.93 (1.47)0.87 (1.39) 6.116.116.51 nksgiving break0.99 (1.56)0.73 (1.17) 0.67 (1.19)0.67 (1.19)0.53 (1.06)			

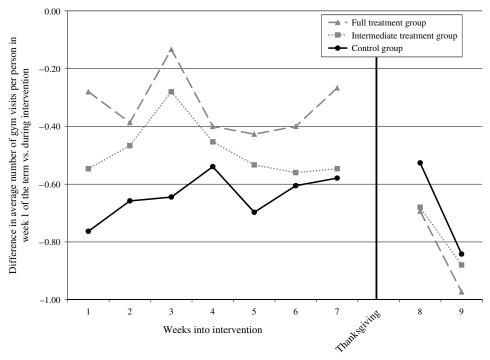
Note. Standard deviations in parentheses.

<sup>a</sup>Note that the week 1 averages *exclude* participants' gym visit made during our study's intake session, which was not a voluntary visit to the gym.

<sup>&</sup>lt;sup>6</sup> There are no significant differences in the dates of intake visits across conditions. For participants who never completed an intake visit, for purposes of intent-to-treat analyses, the intervention is assumed to begin at the date and time of the first available intake session (September 26, 2011, at 9 A.M. EST).

<sup>&</sup>lt;sup>7</sup> Note that because gym attendance declines precipitously following the beginning of the fall semester, baseline gym attendance levels (measured at the outset of the fall semester) are higher than attendance levels during our intervention across all experimental groups.

#### Figure 3 Gym Attendance for All Groups Declined Precipitously from Baseline Levels Measured in the First Week of the University Semester, Prior to the Start of Our Intervention; Participants in the Treatment Conditions Experienced a Smaller Decline in Gym Attendance Than Those in the Control Condition



*Notes.* The gym provided us with a count of the total number of student visits each day throughout the semester. During our study's baseline, pretreatment week (at the beginning of the semester), there were 12,135 visits to the gym, but during the first week of our study, there were only 8,538 visits to the gym. In short, gym attendance declined as the semester progressed and students presumably became busier.

attendance. Specifically, previous research on gym attendance suggests that habits can be formed around exercise, but they wear off over time and especially precipitously during holiday breaks (Acland and Levy 2013). To assess the significance of this trend, we tested a regression model with our primary predictors, adding a control for the number of weeks since a participant's intake visit (ranging from 0-8) and an interaction between this variable and each of our treatment indicators (Table 3, Model 3). We find that in the first week after a participant's intake visit (week 0), the regression-adjusted difference between the full treatment condition and the control condition is 0.48 visits per week (p = 0.004)—a 51% increase over the regression-estimated 0.94 visits for the control group. The difference between the intermediate treatment condition and the control condition is 0.27 visits per week (p = 0.092), reflecting a 29% increase in attendance. However, the full treatment effect is significantly attenuated over time, decreasing by 0.07 gym visits per week over the full nine weeks of the study (p = 0.005), and the intermediate treatment's marginally significant benefit is marginally significantly attenuated over time, decreasing by 0.05

gym visits per week over the nine-week study (p = 0.069).<sup>8</sup>

#### 4.2. Treatment Effect Interactions

Importantly, we find that the benefits of the full treatment condition vary depending on participants' self-reported enjoyment of the workout they completed during their study intake visit. Specifically, a one-standard-deviation increase in self-reported intake visit workout enjoyment corresponds to an increase in the initial treatment effect of 0.21 gym visits per week (p = 0.041; Table 3, Models 6 and 7). Further, when we compare initial workout enjoyment

<sup>8</sup> All of the results we report become larger in magnitude and more statistically significant if only the participants who attended an intake visit (N = 215), and thus experienced our full intervention, are included in our analyses (see Table 3, Model 4). We observe no significant differences between experimental groups in any of the biometric variables measured during intake and outtake visits (body fat, pulse rate, weight, waist size, BMI), as shown in appendix Table A.1. Although disappointing, it should also be noted that measures were not collected by medical professionals leading to errors in use of BMI equipment, waist size measures, and pulse rate measures. Further, given the net magnitude of the effects of our intervention on exercise and our sample size, the lack of a measurable impact on health outcomes is not surprising.

	Model 1	Model 2	Model 3	Model 4	Model 5	Model 6	Model 7
Primary predictor variables							
Full treatment	0031* 400145	0021 400135	0048** 400175	0047** 400175	0046** 400165	0053** 400175	0050** 400175
Intermediate treatment	0014 400145	0009 400135	0027 <sup>!</sup> 400165	0027 400175	0028 <sup>!</sup> 400165	0027 <sup>!</sup> 400175	0028 <sup>!</sup> 400175
Weeks since intervention × Full treatment	_	_	-0007** 400025	-0106** 401025	-0007** 400025	-0007** 400025	-0007** 400025
Weeks since intervention $\times$ Intermediate treatment	_	_	-0005 <sup>!</sup> 400035	-0004 <sup>!</sup> 400025	-0005 <sup>!</sup> 400035	-0004 <sup>!</sup> 400025	-0004 <sup>!</sup> 400025
Moderators							
Z-availability × Full treatment	_	_	_	_	-0021* 400085	_	-0022** 400085
$Z$ -availability $\times$ Intermediate treatment	_	_	_	_	-0007 400095	_	-0011 400095
Z-availability	_	_	_	_	-002 400055	_	0001 400055
Z-intake workout enjoyment × Full treatment	_	_	_	_		0021* 400105	0021* 400105
Z-intake workout enjoyment $\times$ Intermediate treatment	_	_	_	_	_	0006	0008 400135
Z-intake workout enjoyment		_	_	_	_	0107	0007 400065
Control variables	_		_		_	400000	401003
Visits to gym in first week of school (pretreatment)	0015 400115	0011 400105	0011 400105	0011 400105	0010 400105	0012 400105	0011 400105
Visits to gym in first week of school (pretreatment) <sup>2</sup>	0105* 401035	0005* 400025	0005* 400025	0006* 400025	0006* 400025	0005* 400025	0006* 400025
Self-reported weekly minutes of exercise $\times$ $10^{-3}$ (pretreatment)	3069 420655	3028 420455	3028 420455	3043 420525	4007 <sup>†</sup> 420405	2083 420515	3066 420455
Self-reported weekly minutes of exercise $\times \ 10^{-3} \ (\text{pretreatment})^2$		-0001 400015	-0001 400015	-0001 400015	-0001 400015		-0001 400015
Weeks since intervention		-0010*** 400015	-0106*** 401025	-0107*** 401025	-0106*** 401025	-0107*** 401025	-0007*** 400025
Regression statistics		100010	100020	101020	101020	101020	101020
Number of observations	1,582	2,034	2,034	1,935	2,034	1,908	1,908
Number of clusters	226	226	226	215	226	212	212
Weeks included	1-7 (pre- Thanksgiving)	All (entire period)	All (entire period)	All (entire period)	All (entire period)	All (entire period)	All (entire period)
R-squared	0027	0024	0028	0028	0129	0030	0031

Table 3	Ordinary Least Squares Regressions Pr	edicting Weekly Gym Attendance,	, with Robust Standard Errors Clustered by Participant

Note. Continuous predictors preceded by Z- and included in interaction terms were standardized before inclusion in the regression.

p = 001; \*p = 0005; \*\*p = 0001; \*\*\*p = 00001.

ratings across conditions, we observe a marginally significant increase in the number of people claiming their workout was enjoyable as opposed to negative or neutral when it involved an audio novel (in the treatment conditions) than when it did not (in the control condition; t(224) = 1.84; p = 0.067). These findings are in line with our theory whereby the act of exercising is itself less unpleasant when experienced in combination with an audio novel. They further support the idea that the more pleasant participants find exercising with audio novels, the more benefits they experience from temptation bundling.

Notably, anyone in our treatment conditions who did not enjoy exercising with an audio novel during our required, initial study workout would be free to exercise unencumbered by novels throughout our study. Thus, unless enrollment in our program created psychic costs, our intervention would not be expected to *reduce* workout enjoyment in the period following this initial workout even for those who disliked the temptation bundle we provided—it would rather only be expected to *benefit* those who found exercise more enjoyable when it was bundled with an audio novel.

Although not anticipated ex ante, we discovered one additional variable that interacted significantly with our treatment effect. The number of intake visit timeslots for which a participant indicated availability in our prescreening survey was negatively

correlated with intervention effectiveness. Availability is a proxy for a how busy a participant is, and this variable significantly interacts with the effectiveness of our intervention. We find that temptation bundling particularly benefits our busiest participants: a onestandard-deviation decrease in availability corresponds to an increase in the initial treatment effect of 0.21 gym visits per week (p = 0.014; Table 3, Models 5 and 7). This finding is consistent with the prediction that temptation bundling may be most powerful when it both increases the attractiveness of exercise and reduces guilt that can be associated with engaging in indulgent behaviors because busier individuals are most likely to regret spending time on wants. This effect could also be driven by busier individuals being more in need of a reason to visit the gym.

### 4.3. Willingness to Pay for Temptation Bundling Devices

All 212 participants who completed a study outtake visit were told they had a chance of winning an iPod Shuffle loaded with one audio novel of their choice, which they would be able to take home and use at their leisure. We then presented them with an opportunity to pay for an exercise program: if they enrolled in the program, study staff would hold their iPod for one month in a monitored locker at the university gym, ensuring they never listened at home and had something to look forward to during exercise. Sixty-four percent of participants indicated that this program "sound[ed] appealing" to them when asked on a "yes/no" scale (t(211) = 19.43); p < 0.0001), demonstrating that temptation bundling devices are valued and adding to the mounting evidence of demand for commitment devices (Ariely and Wertenbroch 2002, Ashraf et al. 2006, Beshears et al. 2011, Giné et al. 2010, Halpern et al. 2012, Houser et al. 2010, John et al. 2012, Kaur et al. 2010, Volpp et al. 2008).

For the 211 participants who passed a comprehension check ensuring they understood the Becker-Degroot-Marcshak reservation price elicitation method (Becker et al. 1964), willingness to pay for the program was next assessed (see the electronic companion for precise elicitation procedures). Average willingness to pay for the program was \$6.91 (t(210) = 9.34; p < 0.0001), with only 39.3% (t(210) = 18.00; p < 0.0001) of participants stating a \$0 willingness to pay.

A distribution of participants' willingness to pay is presented in Figure  $4^{10}$ 

We find some evidence that participants make sophisticated decisions about whether or not to pay for the program. Specifically, the effectiveness of the intermediate treatment was significantly lower for those who expressed a nonzero willingness to pay for the program ( $\beta_{wtp>0_x_itermediate} = -0.59$ ; p = 0.013). In other words, the better self-imposed temptation bundling rules worked for a participant, the less likely she was to place value on the externally monitored temptation bundling program. Point estimates from our regression analyses can be used to illustrate this effect: an average person who offered to pay zero dollars for program enrollment at the end of the study experienced an initial benefit from the intermediate treatment of 0.67 gym visits per week (p = 0.006). However, a person who offered to pay a nonzero amount experienced a 0.30 gym visit per week lower benefit from the intermediate treatment. If we use a continuous measure of willingness to pay instead of an indicator for nonzero willingness to pay, our results are directionally the same but do not reach significance.

## 5. Concluding Discussion

This study provides the first evaluation of a newly engineered type of commitment device—a temptation bundling device. It shows that in the setting explored, where exercise was bundled with tempting audio novels, this new type of commitment device is valued by a significant portion of the population studied. Further, we find that when temptation bundling is imposed on a population, it can increase gym attendance by 51% at low cost when it is initially instituted, although as in most exercise interventions (Acland

<sup>&</sup>lt;sup>9</sup> We did not predict differences in willingness to pay across experimental conditions and thus do not describe between-condition analyses in detail. The likelihood of paying a nonzero amount for a temptation bundling device did not differ significantly across experimental groups (see appendix Table A.2). We did, however, observe significantly higher average willingness to pay for

a temptation bundling device among participants in the control group than participants in either the full or intermediate treatment groups (see appendix Table A.2). It is unclear whether control group participants overestimate the value of the program, having never experienced it, or if treatment group participants underestimated the benefits they gained from the temptation bundling device (or appreciated its devaluation over time).

<sup>&</sup>lt;sup>10</sup> Some of the comments and concerns participants expressed about the temptation bundling device program during early outtake sessions led us to worry that participants believed the receipt of the free iPod and audio novel might be contingent upon stating a high reservation price for the program, although our instructions explicitly stated this was not the case. Consequently, for the final 137 participants to complete an outtake visit, we added an additional comprehension check question to ensure participants knew that their chances of receiving an iPod and audio novel were unrelated to their stated willingness to pay for the temptation bundling device program. For the subpopulation who completed this extra check, average willingness to pay for the program was actually slightly higher than before: \$7.18 (t(136) = 6.94; p < 0.0001), suggesting that our results were not driven by a misunderstanding.

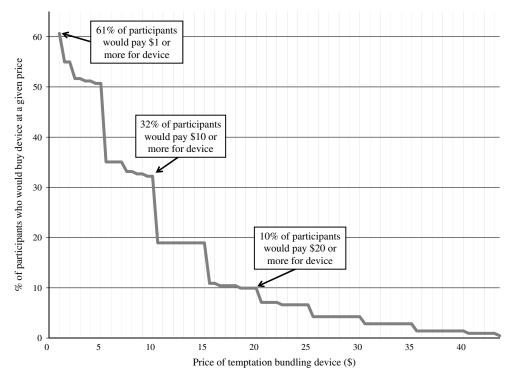


Figure 4 Percentage of Study Participants Willing to Pay for a Temptation Bundling Device at a Given Price

and Levy 2013, Royer et al. 2012), the benefits taper off. In addition, we find that individuals are limited in their ability to self-impose temptation bundling tying rules, in line with prior findings suggesting that goal setting has some shortcomings (Burger et al. 2011). Our findings highlight that the potential for temptation bundling to improve outcomes for those facing self-control problems is considerable, especially given that they offer a low-cost, simultaneous solution to two common willpower problems (underengagement in shoulds and overengagement in wants) and harness the potential motivational benefits of complementarities between wants and shoulds. They further illustrate a context where multitasking can be beneficial, standing in contrast to most prior research on multitasking (Bowman et al. 2010, Fried 2008, Strayer and Drews 2007). However, this paper presents just one investigation of temptation bundling and its potential to change behavior, and more research is needed to better understand the effectiveness of this type of commitment device.

Our study suggests that temptations at the gym lose their allure after a period of abstinence, consistent with past research showing that temptation and cravings are reduced by distance (Hughes et al. 2004, Trope et al. 2007). To the extent engagement with a want novel can induce cravings or become habit forming, temptation bundling should theoretically be more powerful. Thanksgiving break eliminated our intervention's effectiveness, consistent with the hypothesis that engagement with the want (fiction) bundled with exercise drove our treatment effect, which, once eliminated by a forced period of abstinence, led the temptation bundled with exercise to lose its allure.

An important question our findings raise is how to address the decreasing effectiveness of temptation bundling over time or as a result of natural breaks in gym access that result from holidays and vacations. One solution might be to periodically take steps to renew people's appetites for the temptations bundled with exercise. For example, temptation bundling programs could be designed with rewards for people to reengage with tempting content every several months or following holidays. Specifically, participants in our study could have been rewarded for returning to the gym after Thanksgiving to listen to the next chapter of their audio novel. Reengaging with the indulgent novel would potentially renew its attraction and thus the attraction of visiting the gym. Another alternative to rewarding renewed engagement would be to provide easy access to small segments of content periodically or after holidays outside of the gym (e.g., at home online). Then access to the next segment could again be withheld unless the individual visited the gym. An additional possibility would be to provide access to exercise facilities with similar temptation bundling programs during vacations. Future research

exploring whether such strategies could prolong the benefits of temptation bundling programs would be extremely valuable.

Some evidence suggests that our intervention may underestimate the potential benefits of temptation bundling for promoting gym attendance. In an online survey conducted on Amazon mTurk, 54% of paid respondents (N = 89) stated that audio novels were not the most tempting or habit-forming stimuli that could be linked with exercise. A more powerful version of temptation bundling to promote exercise involving a gym could include individual television monitors attached to each machine offering members access to personalized entertainment during their workout. Members could login to their "Gymflix" account on the aerobic machine of their choice, and the television associated with their exercise equipment would grant them access (denied outside of the gym) to indulgent and suspenseful television shows (ideally ending with cliffhangers to draw viewers back, e.g., Lost and 24) or audio novels for those who prefer books. This study suggests that customers of existing entertainment streaming companies (e.g., Hulu Plus, Netflix, or Blockbuster Online) might value an account that allowed them to set "gym only" permissions on certain shows, preventing them from accessing these programs anywhere except on a treadmill.

Notably, our study may also underestimate the commercial viability of selling temptation bundling devices. Specifically, our study measures an individual's willingness to pay for a program that restricts access to her *own* iPod. Temptation bundling programs offered on the open market would likely provide such restrictions *as well as* offering consumers new electronic equipment preloaded with tempting content. This added benefit (providing not only restricted access to a product but also the product itself) would likely increase consumers' valuations of temptation bundling devices and thus could boost their commercial viability.

One potential limitation of our study is that we could not directly measure how much people exercised; and thus our intervention might be drawing participants to the gym more frequently to listen to audio novels without stimulating exercise during these visits. This explanation, however, is difficult to reconcile with either (a) the willingness of the majority of participants to pay for the temptation bundling device program at the end of our study or (b) the marginal impact of our intermediate intervention on gym attendance (which provided no "illegitimate" incentive for gym visits). Thus, this explanation seems relatively unlikely.

To put our findings in context, it is helpful to compare the increase in exercise induced by temptation bundling with the increases produced by other successful behavioral economics exercise interventions. As previously described, seminal past research has shown that paying individuals to visit the gym eight times (to create an exercise habit) increases post-intervention exercise frequencies by between 0.26 visits per week (Acland and Levy 2013) and 0.59 visits per week (Charness and Gneezy 2009). Initially, temptation bundling increased gym visits by an estimated 0.48 visits per week, but the estimated weekly increase in gym visits induced by the intervention was subsequently lower: 0.31 for the seven-week, pre-Thanksgiving period and 0.21 for the entire treatment period. Our measured treatment effects are thus of a similar magnitude to those observed in research designed to increase gym attendance through habitformation interventions.

Our research indicates that temptation bundling devices have potential for solving two problems at once-increasing engagement in desirable behaviors for which people often lack willpower while simultaneously allowing them to enjoy pleasurable activities guilt free. Temptation bundling takes advantage of complementarities between activities, which is something that previously examined commitment devices cannot capitalize on. Finally, temptation bundling is extremely inexpensive, especially in comparison with alternative means of increasing exercise (Harland et al. 1999, Sevick et al. 2000). Our intervention's only costs were the purchase of \$15 reconditioned iPods and audio novels, which sell for as little as \$1.00 (iTunes 2012), can be rented for \$7.49 per month (Audible.com 2012), and can also be borrowed for free from many libraries. This is a remarkably small price to pay for an intervention with the potential to help reduce obesity, diminish guilt, and increase a wide range of beneficial should behaviors.

#### Acknowledgments

The authors thank the Pottruck Health and Fitness Center and Wharton Behavioral Laboratory for their assistance with this project. They are particularly grateful to Elizabeth Herrick, Amy Wagner, Kaity Moore, and Young Lee, as well as research assistants Samantha Lee, Benjamin Kirby, Daniel Milner, and Alexander Rogala. The authors also thank Max Bazerman, Barbara Mellers, Klaus Wertenbroch, and Uri Simonsohn, as well as participants at the Society for Consumer Psychology Winter 2013 Conference and the Penn-Carnegie Mellon University 2010 and 2012 Roybal Center Retreats for their insightful feedback on this research. Finally, the authors thank the Wharton Dean's Research Fund, the Wharton Behavioral Lab, the Penn-Carnegie Mellon University Roybal Center on Behavioral Economics and Health [NIA 1P30AG034546-01], and the National Bureau of Economic Research Roybal Center for Behavior Change in Health and Saving [NIH P30AG034532] for funding support.

#### Appendix A

Figure A.1 Photographs of iPod Locker (Full Treatment Condition) in Entryway of University Gym



Note. Photos by Alexander Rogala.

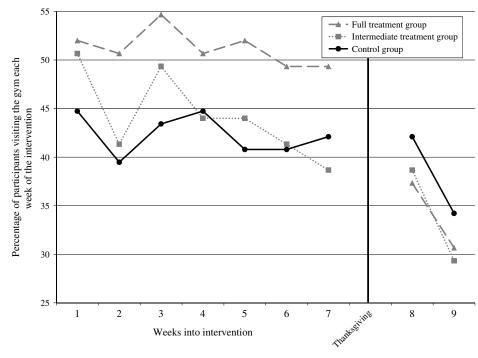


Figure A.2 Weekly Fraction of Study Participants Visiting the Gym by Experimental Condition over the Course of the Intervention

Across Groups					
	Weight	Body mass	Body fat	Pulse rate	Waist size
	(pounds)	index	(percentage)	(per minute)	(inches)
	Measures	at outset of stu	dy (T1)		
Control group	144.60	22.94	28.08	80.88	31.36
	(25.24)	(2.78)	(8.26)	(13.09)	(3.19)
	N = 72	N = 72	$N = 66^{a}$	<i>N</i> = 72	<i>N</i> = 71
Intermediate treatment group	149.15	23.41	27.89	80.63	31.90
	(28.70)	(4.29)	(9.79)	(14.84)	(3.91)
	<i>N</i> = 71	<i>N</i> = 71	N = 70 <sup>a</sup>	N = 70 <sup>a</sup>	N = 70 <sup>a</sup>
Full treatment group	143.63	23.14	28.53	77.30	31.52
	(25.79)	(3.82)	(8.21)	(14.42)	(3.51)
	<i>N</i> = 71	<i>N</i> = 71	N = 71	<i>N</i> = 71	N = 71
	Measures at	conclusion of s	tudy (T2)		
Control group	145.45	23.15	28.09	83.13	31.04
	(25.53)	(2.84)	(8.33)	(14.94)	(2.92)
	<i>N</i> = 71	$N = 70^{a}$	N = 70 <sup>a</sup>	N = 70 <sup>a</sup>	N = 71
Intermediate treatment group	150.17	23.56	28.46	84.87	31.04
	(29.25)	(4.38)	(9.69)	(16.25)	(3.70)
	<i>N</i> = 71	N = 71	N = 71	N = 71	<i>N</i> = 71
Full treatment group	145.13	23.33	29.09	83.99	31.34
	(26.72)	(3.96)	(8.38)	(15.58)	(3.45)
	<i>N</i> = 70	N = 70	N = 70	N = 70	N = 70
	$\Delta$ over 10	)-week study (T2	2 – T1)		
Control group	0.44	0.08	-0.08	2.24	-0.37
	(3.78)	(0.60)	(2.63)	(17.83)	(1.66)
	<i>N</i> = 71	N = 70	N = 65	<i>N</i> = 70	N = 70
Intermediate treatment group	1.02	0.16	0.42	3.83	-0.75
	(4.49)	(0.69)	(2.35)	(18.99)	(1.39)
	<i>N</i> = 71	<i>N</i> = 71	N = 70	<i>N</i> = 70	N = 70
Full treatment group	0.95	0.14	0.58	6.89	-0.27
	(3.94)	(0.63)	(2.35)	(18.79)	(1.54)
	N = 70	N = 70	N = 70	<i>N</i> = 70	N = 70

#### Table A.1 No Biometric Measures Collected Differ Significantly (at Alpha Level of 0.10 or Lower) Across Groups

 $^{\rm a} {\rm Due}$  to errors with biometric measurement equipment, some participants' measures were not successfully obtained.

## Table A.2 Raw and Regression-Estimated Willingness to Pay (WTP) for a Temptation Bundling Device by Experimental Condition

	Control group $(N = 71)$	Intermediate treatment group $(N = 69)$	Full treatment group $(N = 71)$			
	Average (standard devia	ation)				
WTP more than \$0	0.69(0.47)	0.57 (0.50)	0.56 (0.50)			
Average WTP	\$9.87 (14.55)	\$4.77 (7.24)	\$6.01 (8.31)			
Average WTP (dropping \$100 outlier)	\$8.59 (9.76)	\$4.77 (7.24)	\$6.01 (8.31)			
Regression estimated (standard error)						
WTP more than \$0	Omitted	-0.13 (0.08)	-0.12 (0.08)			
Average WTP	Omitted	-3.86* (1.77)	-5.11** (1.79)			
Average WTP (dropping \$100 outlier)	Omitted	-2.57 <sup>†</sup> (1.43)	-3.82** (1.44)			

*Note.* Average WTP is presented both including and excluding the one extreme outlier in our data set (in the control group) who stated a WTP of \$100 for a temptation bundling device.

 $^{\dagger}\rho < 0.10; \ ^{*}\rho < 0.05; \ ^{**}\rho < 0.01.$ 

No.	Audio novel title	No.	· · ·
	Harry Potter: Book 1—Harry Potter and the Philosopher's Stone		The Brethren (by John Grisham)
	(by J. K. Rowling) Harry Potter: Book 2—Harry Potter and the Chamber of Secrets		The Broker (by John Grisham)
3	(by J. K. Rowling) Harry Potter: Book 3—Harry Potter and the Prisoner of Azkaban	44	The Runaway Jury (by John Grisham)
4	(by J.K. Rowling) Harry Potter: Book 4—Harry Potter and the Goblet of Fire	45	The Testament (by John Grisham)
5	(by J. K. Rowling) Harry Potter: Book 5—Harry Potter and the Order of the Phoenix (by J. K. Rowling)	46	The Chamber (by John Grisham)
6	Harry Potter: Book 6—Harry Potter and the Half-Blood Prince (by J. K. Rowling)	47	The 6th Target (by James Patterson)
7	Harry Potter: Book 7—Harry Potter and the Deathly Hallows (by J. K. Rowling)	48	London Bridges (by James Patterson)
	The Hunger Games: Book 1—The Hunger Games (by Suzanne Collins) The Hunger Games: Book 2—Catching Fire (by Suzanne Collins)		<i>The Big Bad Wolf</i> (by James Patterson) <i>Cat and Mouse</i> (by James Patterson)
	The Hunger Games: Book 2—Catching The (by Suzanne Collins) The Hunger Games: Book 3—Mockingjay (by Suzanne Collins)		Four Blind Mice (by James Patterson)
	<i>The Lord of the Rings: Book 1—The Fellowship of the Ring</i> (by J. R. R. Tolkien)		<i>I, Alex Cross</i> (by James Patterson)
12	The Lord of the Rings: Book 2—The Two Towers (by J. R. R. Tolkien)	53	Cross Fire (by James Patterson)
13	The Lord of the Rings: Book 3—The Return of the King (by J. R. R. Tolkien)		The Bourne Trilogy: Book 1—The Bourne Identity (by Robert Ludlum)
			<i>The Bourne Trilogy: Book 2—The Bourne Supremacy</i> (by Robert Ludlum)
	His Dark Materials: Book 2—The Subtle Knife (by Phillip Pullman)		The Bourne Trilogy: Book 3—The Bourne Ultimatum (by Robert Ludlum)
	His Dark Materials: Book 3—The Amber Spyglass (by Phillip Pullman)		The Sum of All Fears (by Tom Clancy)
	The Lost World (by Michael Crichton) Dune: Book 1—Dune (by Frank Herbert)		Executive Orders (by Tom Clancy) Rainbow Six (by Tom Clancy)
	Dune: Book 2—Dune Messiah (by Frank Herbert)		The Da Vinci Code Trilogy: Book 1—Angels and Demons (by Dan Brown)
	Dune: Book 2—Children of Dune (by Frank Herbert)		The Da Vinci Code Trilogy: Book 7—Angels and Demons (by Dan Brown)
	Dune: Book 4—God Emperor of Dune (by Frank Herbert)		The Da Vinci Code Trilogy: Book 3—The Lost Symbol (by Dan Brown)
	Dune: Book 5—Heretics of Dune (by Frank Herbert)		The Stephanie Plum Novels: Book 1—One for the Money (by Janet Evanovich)
23	Dune: Book 6—Chapterhouse: Dune (by Frank Herbert)	64	The Stephanie Plum Novels: Book 2—Two for the Dough (by Janet Evanovich)
	The Twilight Saga: Book 1—Twilight (by Stephenie Meyer)		The Stephanie Plum Novels: Book 3—Three to Get Deadly (by Janet Evanovich)
	The Twilight Saga: Book 2—New Moon (by Stephenie Meyer)		<i>The Stephanie Plum Novels: Book 4—Four to Score</i> (by Janet Evanovich)
	The Twilight Saga: Book 3—Eclipse (by Stephenie Meyer)		The Stephanie Plum Novels: Book 5—High Five (by Janet Evanovich)
	The Twilight Saga: Book 4—Breaking Dawn (by Stephenie Meyer)		<i>The Stephanie Plum Novels: Book 6—Hot Six</i> (by Janet Evanovich)
28	The Sookie Stackhouse Novels: Book 1—Dead Until Dark (by Charlaine Harris)	69	The Stephanie Plum Novels: Book 7—Seven Up (by Janet Evanovich)
29	The Sookie Stackhouse Novels: Book 2—Living Dead in Dallas (by Charlaine Harris)	70	The Stephanie Plum Novels: Book 8—Hard Eight (by Janet Evanovich)
	The Sookie Stackhouse Novels: Book 3—Club Dead (by Charlaine Harris)	71	<i>The Stephanie Plum Novels: Book 9—To the Nines</i> (by Janet Evanovich)
31	The Sookie Stackhouse Novels: Book 4—Dead to the World (by Charlaine Harris)	72	<i>The Stephanie Plum Novels: Book 10—Ten Big Ones</i> (by Janet Evanovich)
	The Sookie Stackhouse Novels: Book 5—Dead as a Doornail (by Charlaine Harris)		The Stephanie Plum Novels: Book 11—Eleven on Top (by Janet Evanovich)
	The Sookie Stackhouse Novels: Book 6—Definitely Dead (by Charlaine Harris)		The Stephanie Plum Novels: Book 12—Twelve Sharp (by Janet Evanovich)
	The Sookie Stackhouse Novels: Book 7—All Together Dead (by Charlaine Harris)		The Stephanie Plum Novels: Book 13—Lean Mean Thirteen (by Janet Evanovich)
	The Sookie Stackhouse Novels: Book 8—From Dead to Worse (by Charlaine Harris)		The Stephanie Plum Novels: Book 14—Fearless Fourteen (by Janet Evanovich) The Stephanie Plum Nevela: Book 15—Finger Liekin' Fifteen
	The Sookie Stackhouse Novels: Book 9—Dead and Gone (by Charlaine Harris)		The Stephanie Plum Novels: Book 15—Finger Lickin' Fifteen (by Janet Evanovich) The Stephanie Plum Novels: Book 16—Sizzling Sixteen
	The Sookie Stackhouse Novels: Book 10—Dead in the Family (by Charlaine Harris)		The Stephanie Plum Novels: Book 16—Sizzling Sixteen (by Janet Evanovich) The Stephanie Plum Novels: Book 17—Smakin' Seventeen
	The Sookie Stackhouse Novels: Book 11—Dead Reckoning (by Charlaine Harris)		The Stephanie Plum Novels: Book 17—Smokin' Seventeen (by Janet Evanovich)
	The Host (by Stephanie Meyer)		Bag of Bones (by Stephen King)
	The Confession (by John Grisham) The King of Torts (by John Grisham)		The Help (by Kathryn Stockett) The Devil Wears Prada (by Lauren Weisberger)
+1	רווס הווט טו זטרס (טא סטווו טווסוומווו)	02	THE DOWN WEARS FRAUE UY LAUREN WEISDERYER

Table A.3 Complete List of 82 Pretested Tempting Audio Novels Available to Study Participants

#### References

- Abeler J, Marklein F (2013) Fungibility, labels, and consumption. IZA Discussion Paper 3500, Institute for the Study of Labor, Bonn, Germany.
- Acland D, Levy M (2013) Naiveté, projection bias, and habit formation in gym attendance. Working Paper GSPP13-002, Goldman School of Public Policy, University of California, Berkeley, Berkeley.
- Andersen RE (2010) Exercise, an active lifestyle, and obesity. *Physician Sportsmedicine* 38(4):41–50.
- Ariely D, Wertenbroch K (2002) Procrastination, deadlines, and performance: Self-control by precommitment. *Psychol. Sci.* 13(3):219–224.
- Ashraf N, Karlan D, Yin W (2006) Tying Odysseus to the mast: Evidence from a commitment savings product in the Philippines. *Quart. J. Econom.* 121(2):635–672.
- Baumeister RF, Bratslavsky E, Muraven M, Tice DM (1998) Ego depletion: Is the active self a limited resource? J. Personality Soc. Psych. 74(5):1252–1265.
- Becker GM, Degroot MH, Marschak J (1964) Measuring utility by a single-response sequential method. *Behavioral Sci.* 9(3): 1099–1743.
- Beshears J, Choi JJ, Laibson D, Madrian BC, Sakong J (2011) Self control and liquidity: How to design a commitment contract. Working paper, RAND Corporation, Santa Monica, CA.
- Bowman LL, Levine LE, Waite BM, Gendron M (2010) Can students really multitask? An experimental study of instant messaging while reading. *Comput. Ed.* 54(4):927–931.
- Burger N, Charness G, Lynham J (2011) Field and online experiments on self-control. J. Econom. Behav. Organ. 77(3):393–404.
- Camerer C, Babcock L, Loewenstein G, Thaler R (1997) Labor supply of new york city cabdrivers: One day at a time. *Quart. J. Econom.* 112(2):407–441.
- Centers for Disease Control and Prevention (2007) U.S. physical activity statistics. Accessed May 21, 2013, http://apps.nccd.cdc .gov/PASurveillance/DemoComparev.asp.
- Charness G, Gneezy U (2009) Incentives to exercise. *Econometrica* 77(3):909–931.
- Cheema A, Soman D (2008) The effect of partitions on controlling consumption. J. Marketing Res. 45(6):665–675.
- Della Vigna S, Malmendier U (2006) Paying not to go to the gym. Amer. Econom. Rev. 96(3):694–719.
- Finkelstein E, Fiebelkorn IC, Wang G (2005) The costs of obesity among full-time employees. Amer. J. Health Promotion 20(1): 45–51.
- Finkelstein EA, daCosta Di Bonaventura M, Burgess SM, Hale BC (2010) The costs of obesity in the workplace. J. Occupational Environ. Medicine 52(10):971–976.
- Flegal KM, Carroll MD, Ogden CL, Curtin LR (2010) Prevalence and trends in obesity among U.S. adults, 1999–2008. J. Amer. Medical Assoc. 303(3):235–241.
- Flegal KM, Graubard BI, Williamson DF, Gail MH (2007) Causespecific excess deaths associated with underweight, overweight, and obesity. J. Amer. Medical Assoc. 298(17):2028–2037.
- Fried CB (2008) In-class laptop use and its effects on student learning. Comput. Ed. 50(3):906–914.
- Giné X, Karlan D, Zinman J (2010) Put your money where your butt is: A commitment contract for smoking cessation. Amer. Econom. J.: Appl. Econom. 2(4):213–235.
- Halpern SD, Asch DA, Volpp KG (2012) Commitment contracts as a way to health. *British Medical J.* 344(1):e522–e522.
- Harland J, White M, Drinkwater C, Chinn D, Farr L, Howel D (1999) The Newcastle exercise project: A randomised controlled trial of methods, to promote physical activity in primary care. *British Medical J.* 319(7213):828–832B.
- Heath C, Larrick RP, Wu G (1999) Goals as reference points. Cognitive Psych. 38(1):79–109.

- Houser D, Schunk D, Winter J, Xiao E (2010) Temptation and commitment in the laboratory. Working paper, Institute for Empirical Research in Economics, University of Zurich, Switzerland.
- Hughes JR, Keely J, Naud S (2004) Shape of the relapse curve and long-term abstinence among untreated smokers. *Addiction* 99(1):29–38.
- John LK, Loewenstein G, Volpp KG (2012) Empirical observations on longer-term use of incentives for weight loss. *Preventive Medicine* 55(Supplement):68–74.
- Kaur S, Kremer M, Mullainathan S (2010) Self-control and the development of work arrangements. *Amer. Econom. Rev.* 100(2):624–628.
- List JA, Sadoff S, Wagner M (2010) So you want to run an experiment, now what? Some simple rules of thumb for optimal experimental design. *Experiment. Econom.* 14(4):439–457.
- Milkman KL, Beshears J (2009) Mental accounting and small windfalls: Evidence from an online grocer. J. Econom. Behav. Organ. 71(2):384–394.
- Milkman KL, Rogers T, Bazerman MH (2008) Harnessing our inner angels and demons: What we have learned about want/should conflicts and how that knowledge can help us reduce shortsighted decision making. *Perspect. Psych. Sci.* 3(4):324–338.
- Milkman KL, Rogers T, Bazerman MH (2009) I'll have the ice cream soon and the vegetables later: A study of online grocery purchases and order lead time. *Marketing Lett.* 21(1):17–35.
- Muraven M, Baumeister RF (2000) Self-regulation and depletion of limited resources: Does self-control resemble a muscle? *Psych. Bull.* 126(2):247–259.
- Muraven M, Tice DM, Baumeister RF (1998) Self-control as limited resource: Regulatory depletion patterns. J. Personality Soc. Psych. 74(3):774–789.
- O'Donoghue T, Rabin M (1999) Doing it now or later. Amer. Econom. Rev. 89(1):103–124.
- Read D, van Leeuwen B (1998) Predicting hunger: The effects of appetite and delay on choice. Organ. Behav. Human Decision Processes 76(2):189–205.
- Royer H, Stehr M, Sydnor J (2012) Incentives and commitments for exercise: Evidence from a field experiment with workers at a Fortune 500 company. Working paper, University of California, Santa Barbara, Santa Barbara.
- Sevick MA, Dunn AL, Morrow MS, Marcus BH, Chen GJ, Blair SN (2000) Cost-effectiveness of lifestyle and structured exercise interventions in sedentary adults—Results of project ACTIVE. *Amer. J. Preventive Medicine* 19(1):1–8.
- Shefrin HM, Thaler RH (1988) The behavioral life-cycle hypothesis. Econom. Inquiry 26(4):609–643.
- Solomon R, Corbit J (1974) An opponent-process theory of motivation: Temporal dynamics of affect. Psych. Rev. 81(2):119–145.
- Strayer DL, Drews FA (2007) Cell-phone-induced driver distraction. Current Directions Psych. Sci. 16(3):128–131.
- Thaler R (1985) Mental accounting and consumer choice. Marketing Sci. 4(3):199–214.
- Thaler RH (1990) Anomalies: Saving, fungibility, and mental accounts. J. Econom. Perspect. 4(1):193–205.
- Thaler RH (1999) Mental accounting matters. J. Behavioral Decision Making 12(3):183–206.
- Thaler RH, Shefrin HM (1981) An economic theory of self-control. J. Political Econom. 89(2):392–406.
- Tice DM, Baumeister RF, Shmueli D, Muraven M (2007) Restoring the self: Positive affect helps improve self-regulation following ego depletion. J. Experiment. Soc. Psych. 43:379–384.
- Trope Y, Liberman N, Wakslak C (2007) Construal levels and psychological distance: Effects on representation, prediction, evaluation, and behavior. J. Consumer Psych. 17(2):83–95.
- Volpp KG, John LK, Troxel AB, Norton L, Fassbender J, Loewenstein G (2008) Financial incentive-based approaches for weight loss: A randomized trial. J. Amer. Medical Assoc. 300(22): 2631–2637.